Accessories for the Foredom and Dremel for Jewelry: Unleash Your Jewelry-Making Potential

Jewelry-making enthusiasts, rejoice! Unleash your creativity and elevate your craft with the ultimate guide to accessories for your Foredom and Dremel tools. In this comprehensive article, we will delve into an array of crucial attachments that will transform your jewelry-making process, unlocking endless possibilities for exquisite and professional-grade creations.

Essential Accessories for Every Jewelry Maker


- Flex Shaft: Gain unparalleled precision and maneuverability with a flex shaft. Attach it to your Foredom or Dremel motor to access hard-to-reach areas and create intricate details.
- Collets: Secure and hold various burs, drills, and mandrels with a range of collet sizes. Choose the appropriate collet to match the diameter of your tool and ensure a secure fit.
- Burrs: Unleash a world of carving, shaping, and texturing possibilities with a variety of burrs. From cylindrical to cone-shaped, each burr offers a unique profile to meet your specific design needs.
- Drills: Precision drilling is made effortless with a selection of drills.
 Choose from various sizes and shapes to create precisely placed holes for gemstones, jump rings, and other embellishments.
- Mandrels: Mount and shape beads, stones, and other components with mandrels. Available in various sizes and materials, mandrels

provide a secure base for your creations.

• Wire Brushes: Bring a touch of radiance to your jewelry with wire brushes. Use them to enhance textures, clean surfaces, and create a polished finish.

Choosing the Right Accessories

Selecting the right accessories for your Foredom or Dremel tools is paramount. Here are a few key considerations:



Accessories for the Foredom and Dremel for Jewelry

by Bradford M. Smith

★★★★ 4.5 out of 5

Language : English

File size : 1146 KB

Text-to-Speech : Enabled

Enhanced typesetting : Enabled

Lending : Enabled

Screen Reader : Supported

Print length : 79 pages



- Compatibility: Ensure that the accessories you choose are compatible with your specific Foredom or Dremel model. Check the manufacturer's specifications for compatibility details.
- Material: Consider the material of the accessories based on your intended use. Steel accessories provide durability and precision, while diamond-coated accessories excel in cutting and shaping hard materials.


 Quality: Invest in high-quality accessories to ensure durability and longevity. Cheap accessories may not perform as well and can potentially damage your tools.

Techniques for Using Accessories

Mastering the techniques for using your Foredom and Dremel accessories will elevate your jewelry-making skills. Here are some tips:

- Control Speed: Adjust the speed of your tool to match the accessory you are using and the material you are working on. Start with a low speed and gradually increase it as needed.
- Hold Steady: Maintain a firm grip on your workpiece and tool. Secure the workpiece firmly to prevent it from moving or slipping.
- Proper Angle: Use the appropriate angle for the accessory you are using. For example, hold burrs at a slight angle to the workpiece to avoid digging in too deeply.
- Safety First: Always wear protective gear, including safety glasses, a mask, and gloves, when using your Foredom or Dremel tools.

Accessories for the Foredom and Dremel are essential tools for any jewelry maker who desires precision, versatility, and professional-grade results. By understanding the essential accessories, choosing the right ones, and mastering the techniques for using them, you can unleash your creativity and create stunning and sophisticated jewelry pieces. Embrace the possibilities, invest in quality accessories, and let your jewelry-making journey soar to new heights.



Accessories for the Foredom and Dremel for Jewelry


by Bradford M. Smith

Print length

★★★★★ 4.5 out of 5
Language : English
File size : 1146 KB
Text-to-Speech : Enabled
Enhanced typesetting: Enabled
Lending : Enabled
Screen Reader : Supported



: 79 pages



Break Free from the Obesity Pattern: A Revolutionary Approach with Systemic Constellation Work

Obesity is a global pandemic affecting millions worldwide. While traditional approaches focus on dieting and exercise, these often fall short in addressing the underlying...



Robot World Cup XXIII: The Ultimate Guide to Advanced Robotics Research and Innovation

The Robot World Cup XXIII: Lecture Notes in Computer Science 11531 is a comprehensive guide to the latest advancements in robotics research and innovation. This prestigious...